### Domain Name System (DNS) Tunneling Detection using Structured Occurrence Nets (SONs)

Talal Alharbi and Maciej Koutny







- Introduction
- Motivation
- Results testing and evaluation
- Concluding remarks
- Future work



### A Complex Evolving System (CES)

is our term for a "system-of-systems" that consists of a large number of sub-systems which may proceed concurrently and interact with each other or with the external environment while its behaviour is subject to modification by other systems.

### **Structured Occurrence nets**

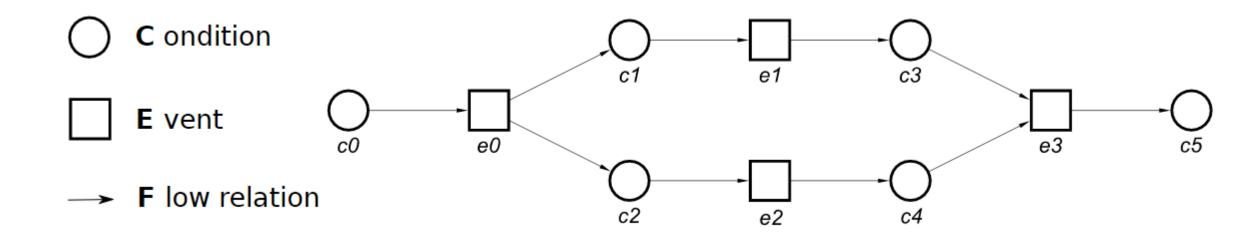
(SONs) are a formalism for representing the activity of a CES, initially introduced for the purpose of failure analysis of complex computer hardware and software systems.



- Formalism for describing the behaviour of a CES: communication, evolution.
- They combine multiple occurrence nets into a single structure by using a variety of formal relationships.
- They extend the functionality of occurrence nets, by providing means of representing system evolution.

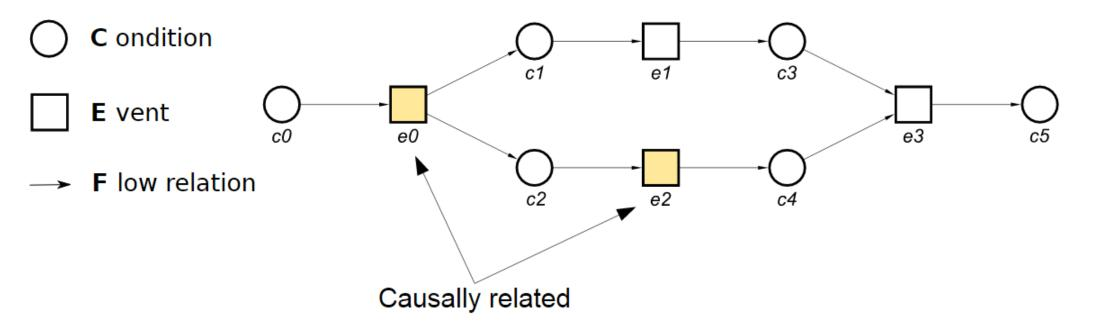


Represent causality and concurrency information about a single run of a (distributed) system.



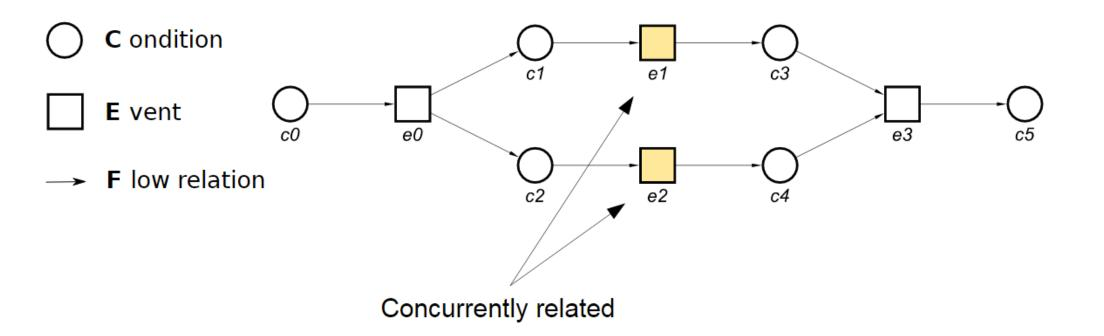


Represent causality and concurrency information about a single run of a (distributed) system



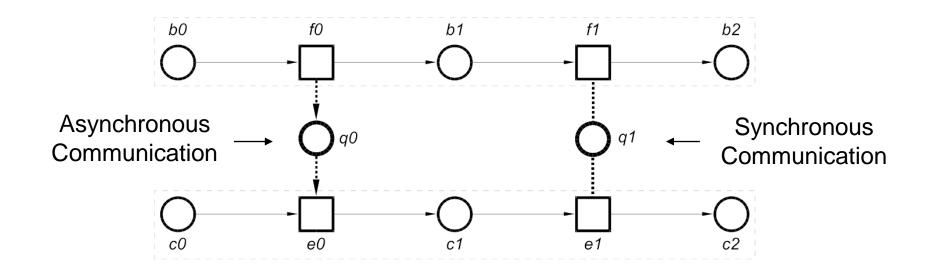


Represent causality and concurrency information about a single run of a (distributed) system



### **Communication Structured Occurrence Nets (CSONs)**

- Model asynchronous and synchronous communication between interacting systems.
- Combine multiple occurrence nets using channel places.

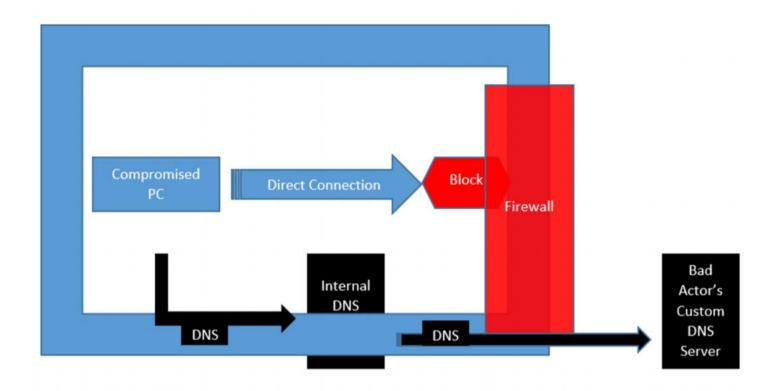




- DNS tunnelling is a covert communication channel, which allows encapsulating the traffic of other protocols (E.g.: HTTP, Telnet, FTP, SSH) within DNS packets
- DNS tunnelling is very suitable to be used for malicious activities such as data exfiltration as well as command and control callbacks from within restricted internal networks

### **DNS Tunnelling**







### **DNS** Packets

 No.
 Source
 Destination
 Info

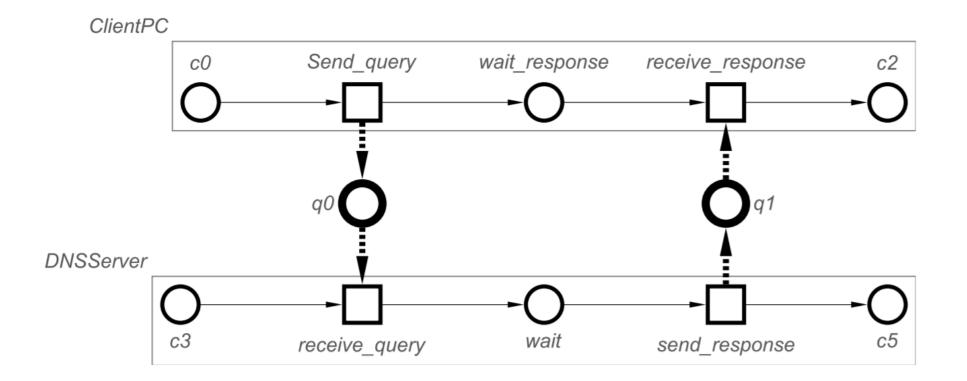
 26
 172.20.10.2
 172.20.10.1
 query 0x81fe A google.com

 29
 172.20.10.1
 172.20.10.2
 response 0x81fe A google.com



# No. SourceDestinationOperationPacketIDDomain1172.20.10.2172.20.10.1query0x81fegoogle.com2172.20.10.1172.20.10.2response0x81fegoogle.com







No	Source	Destination	Operation	PacketID	Domain
1	172.20.10.2	146.185.138.197	query	0xc7cb	paaac5ay.tunnel.carn.us.to
2	146.185.138.197	172.20.10.2	response	0xc7cb	NULL paaac5ay.tunnel.carn.us.to



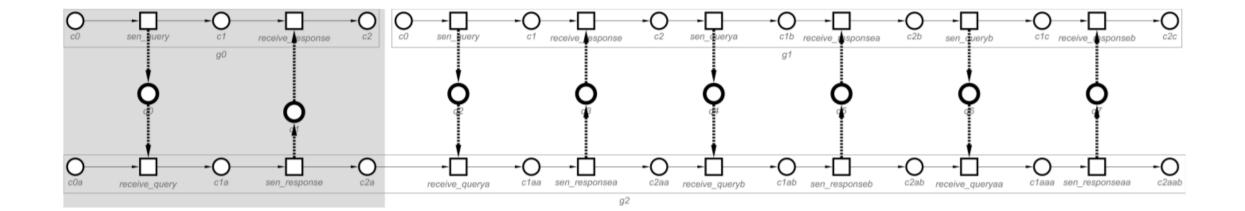
No.	Source	Destination	Operation	PacketID	GroupID	Domain
1	172.20.10.2	172.20.10.1	query	0x81fe	001	google.com
2	172.20.10.1	172.20.10.2	response	0x81fe	001	google.com A 216.58.206.206
3	172.20.10.2	172.20.10.1	query	ox98c1	001	maps.google.com
4	172.20.10.1	172.20.10.2	response	ox98c1	001	maps.google.com A
5	172.20.10.2	146.185.138.197	query	0xc7cb	002	paaac5ay.tunnel.carn.us.to
6	146.185.138.197	172.20.10.2	response	0xc7cb	002	NULL paaac5ay.tunnel.carn.us.to
7	172.20.10.2	146.185.138.197	query	0x0320	002	paaydani.tunnel.carn.us.to
8	146.185.138.197	172.20.10.2	response	0x0320	002	paaydani.tunnel.carn.us.to","190392

### **Detection DNS Tunneling using (SONs)**



- The main idea behind the algorithm is first to detect any ON input, whether it is a normal input or an ON representing a DNS attack
- We assume that each packet is a unique ON.
- And the local DNS server is one ON
- Examine each ON input and count its events which communicate with the DNS Server ON. If the number of those ON events is less than threshold value, we flag it as a normal ON. Otherwise, we flag it as an abnormal ON.







- Then, we check whether or not we had abnormal ONs; if so, then we know a DNS attack has occurred
- We have used threshold via **logistic regression**



The sensitivity and specificity methods:

- 1. True positive result: attack transactions were correctly identified as attacks.
- 2. False positive result: normal transactions were incorrectly identified attacks.
- 3. True negative result: normal transactions were identified as normal transactions
- 4. False negative result: attack transactions were incorrectly identified as normal transactions.



#### Table results

No.	% of normal and attack packets	True Positives	False Positives	True Negatives	False negatives
1	0% attack, 100 normal	N/A	9.7%	90.92%	N/A
2	1% attack, 99 normal	0%	9.77%	90.92%	0%
3	5% attack, 95 normal	0%	8.9%	91.1%	0%
4	10% attack, 90 normal	7.1%	9.4%	90.6%	2.9%
5	20% attack, 80 normal	82.9%	5.3%	94.7%	17.1%
6	30% attack, 70 normal	86.7%	5.3%	94.7%	13.3%
7	40% attack, 60 normal	88.5%	0%	100%	11.5%
8	50% attack, $50$ normal	90.9%	0%	100%	9.1%
9	60% attack, 40 normal	91.5%	0%	100%	8.5%
10	70% attack, 30 normal	91.1%	0%	100%	8.9%
11	80% attack, 20 normal	91.5%	0%	100%	8.5%
12	90% attack, 10 normal	91.8%	0%	100%	8.2%
13	95% attack, 5 normal	92%	0%	100%	8%
14	99% attack, 1 normal	92.3%	0%	100%	7.7%
15	100% attack, 0 normal	92.5%	N/A	N/A	7.5%



- The DNS tunneling has been examined.
- A solution to address this attack has been proposed.
- The design and development of the corresponding algorithm have been discussed.
- Test and evaluation have been shown.





- Examine other different tunnelling tools' behaviours.
- Investigate more than one local DNS servers
- Evaluate the algorithm with large data sets





# Thank you

## Questions